

LATIN AMERICA AND CARIBBEAN | Uruguay | Education Global Practice | IBRD/IDA | Investment Project Financing | FY 2017 | Seq No: 1 | ARCHIVED on 30-Mar-2017 | ISR27452 |

Implementing Agencies:

Key Dates

Key Project Dates

Bank Approval Date:16-Dec-2016 Planned Mid Term Review Date:15-Jun-2020

Original Closing Date:31-May-2022

Effectiveness Date:--Actual Mid-Term Review Date:--Revised Closing Date:**31-May-2022**

Project Development Objectives

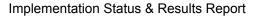
Project Development Objective (from Project Appraisal Document) The objectives of the Project are to improve the teaching practices and the learning environment in early and primary education, as well as the internal efficiency in primary education, all in Full-Time Schools, and to strengthen the evaluation capacity of the education system.

Has the Project Development Objective been changed since Board Approval of the Project Objective? No

| Name |
|--|
| Early Education:(Cost \$6.56 M) |
| Primary Education:(Cost \$40.56 M) |
| Transition between Primary and Secondary Education:(Cost \$2.21 M) |
| Monitoring and Evaluation System:(Cost \$9.66 M) |

Overall Ratings

| Name | Previous Rating | Current Rating |
|--------------------------------------|-----------------|----------------|
| Progress towards achievement of PDO | | Satisfactory |
| Overall Implementation Progress (IP) | | Satisfactory |
| Overall Risk Rating | | Moderate |





Implementation Status and Key Decisions

The Project was approved by the Board on December 16, 2016 and the Loan Agreement was signed on March 22, 2017.

Risks

Systematic Operations Risk-rating Tool

| Risk Category | Rating at Approval | Previous Rating | Current Rating |
|---|--------------------|-----------------|----------------|
| Political and Governance | Low | | Low |
| Macroeconomic | Moderate | | Moderate |
| Sector Strategies and Policies | Low | | Low |
| Technical Design of Project or Program | Moderate | | Moderate |
| Institutional Capacity for Implementation and Sustainability | Moderate | | Moderate |
| Fiduciary | Moderate | | Moderate |
| Environment and Social | Low | | Low |
| Stakeholders | Low | | Low |
| Other | Low | | Low |
| Overall | Moderate | | Moderate |

Results

Project Development Objective Indicators

| ▶ PDO1. Increase in the teaching practices score in FTS based on class observation. (Text, Custom) | | | | | |
|--|-------------|-------------------|------------------|-------------|--|
| | Baseline | Actual (Previous) | Actual (Current) | End Target | |
| Value | TBD in 2017 | | TBD in 2017 | +15% | |
| Date | 30-Jun-2017 | | 23-Mar-2017 | 31-Dec-2021 | |

Comments

Baseline and target values for this indicator will be determined 6 months after effectiveness of the Project.



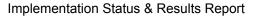
| Actual (Previous) | Actual (Current) | End Target |
|-------------------|------------------|-------------|
| | | Ling Target |
| | TBD in 2017 | +15% |
| | | TBD in 2017 |

| ► PDO2. Learning environment. Number of students enrolled in new schools that meet required quality standards. (Number, Custom) | | | | | | |
|---|-------------|-------------------|------------------|-------------|--|--|
| | Baseline | Actual (Previous) | Actual (Current) | End Target | | |
| Value | 0.00 | | 0.00 | 4,500.00 | | |
| Date | 30-Dec-2016 | | 23-Mar-2017 | 31-Dec-2021 | | |

| ► PDO3. Internal efficiency. | First grade repetition rate ir | n FTS. (Percentage, Custom |) | |
|------------------------------|--------------------------------|----------------------------|------------------|-------------|
| | Baseline | Actual (Previous) | Actual (Current) | End Target |
| Value | 11.00 | | 11.00 | 9.00 |
| Date | 30-Dec-2016 | | 23-Mar-2017 | 31-Dec-2021 |
| | | | | |

| ▲ Sub-PDO3. First grade repetition rate gender gap in FTS. (Percentage, Custom Breakdown) | | | | | |
|---|-------------|-------------------|------------------|-------------|--|
| | Baseline | Actual (Previous) | Actual (Current) | End Target | |
| Value | 4.30 | | 4.30 | 3.30 | |
| Date | 30-Dec-2016 | | 23-Mar-2017 | 31-Dec-2021 | |
| | | | | | |

| ► PDO4. Evaluation Capacity. Share of schools that use student-level census assessment results for decision-making (Percentage, Custom) | | | | | | |
|---|----------|-------------------|------------------|------------|--|--|
| | Baseline | Actual (Previous) | Actual (Current) | End Target | | |
| Value | 0.00 | | 0.00 | 70.00 | | |





The World Bank

Improving the Quality of Initial and Primary Education in Uruguay (P159771)

| Date | 30-Dec-2016 | 23-Mar-2017 | 31-Dec-2021 |
|------|-------------|-----------------|-------------|
| | | | |
| | | | |
| | | | |

Overall Comments

Intermediate Results Indicators

| ► IRI1. Number of classrooms for 3-year-olds built resulting from Project intervention. (Number, Custom) | | | | | | |
|--|-------------|--|-------------|-------------|--|--|
| Baseline Actual (Previous) Actual (Current) End Target | | | | | | |
| Value | 0.00 | | 0.00 | 20.00 | | |
| Date | 30-Dec-2016 | | 23-Mar-2017 | 31-Dec-2021 | | |
| | | | | | | |

| ► IRI2. ECD teachers of FT | S use mobile libraries at leas | st once a week. (Percentage | e, Custom) | |
|----------------------------|--------------------------------|-----------------------------|------------------|-------------|
| | Baseline | Actual (Previous) | Actual (Current) | End Target |
| Value | 0.00 | | 0.00 | 70.00 |
| Date | 30-Dec-2016 | | 23-Mar-2017 | 31-Dec-2021 |
| | | | | |

| ▶ IRI3. Increase in the share of 5-year-old students in FTS with an "appropriate" development level. (Text, Custom) | | | | | |
|---|-------------|-------------------|------------------|-------------|--|
| | Baseline | Actual (Previous) | Actual (Current) | End Target | |
| Value | TBD in 2017 | | TBD in 2017 | +15% | |
| Date | 30-Jun-2017 | | 23-Mar-2017 | 31-Dec-2021 | |
| | | | | | |



| ▶ IRI4. ECD assessment res | ults inform first grade teachers. (7 | Fext, Custom) | | |
|----------------------------|--------------------------------------|-------------------|----------------------------------|--|
| | Baseline | Actual (Previous) | Actual (Current) | End Target |
| Value | ECD assessment has 50% coverage. | | ECD assessment has 50% coverage. | Local ECD assessment is developed and approved by the Project Implementing Entity. |
| Date | 30-Dec-2016 | | 23-Mar-2017 | 31-Dec-2021 |

▶ IRI5. ECD teachers of FTS apply protocols for at-risk students. (Text, Custom)

| ValueNot startedNot started70% of ECD teachers of all FTS apply protocols for at risk students.Date30-Dec-201623-Mar-201731-Dec-2021 | | Baseline | Actual (Previous) | Actual (Current) | End Target |
|--|-------|-------------|-------------------|------------------|---|
| Date 30-Dec-2016 23-Mar-2017 31-Dec-2021 | Value | Not started | | Not started | teachers of all FTS apply protocols for at- |
| | Date | 30-Dec-2016 | | 23-Mar-2017 | 31-Dec-2021 |

| ▶ IRI6. ECD teachers of FTS accredit in-service training courses. (Text, Custom) | | | | | |
|--|-------------|-------------------|------------------|-------------------------------|--|
| | Baseline | Actual (Previous) | Actual (Current) | End Target | |
| Value | Not started | | Not started | 350 certified ECD teachers | |
| Date | 30-Dec-2016 | | 23-Mar-2017 | 31-Dec-2021 | |
| | | | | | |

| ► IRI7. Number of additional primary level classrooms built or rehabilitated in FTS resulting from Project intervention. (Number, Custom) | | | | | |
|---|-------------|-------------------|------------------|-------------|--|
| | Baseline | Actual (Previous) | Actual (Current) | End Target | |
| Value | 0.00 | | 0.00 | 160.00 | |
| Date | 30-Dec-2016 | | 23-Mar-2017 | 31-Dec-2021 | |
| | | | | | |



| ► IRI8. Number of FTS that are equipped with physical and educational equipment. (Number, Custom) | | | | | |
|---|-------------|-------------------|------------------|-------------|--|
| | Baseline | Actual (Previous) | Actual (Current) | End Target | |
| Value | 0.00 | | 0.00 | 28.00 | |
| Date | 30-Dec-2016 | | 23-Mar-2017 | 31-Dec-2021 | |
| | | | | | |

| ► IRI9. Number of FTS that annually receive resources and technical assistance for preventive maintenance. (Number, Custom) | | | | | |
|---|-------------|-------------------|------------------|-------------|--|
| | Baseline | Actual (Previous) | Actual (Current) | End Target | |
| Value | 100.00 | | 100.00 | 211.00 | |
| Date | 30-Dec-2016 | | 23-Mar-2017 | 31-Dec-2021 | |
| | | | | | |

| rincipals and inspectors acc | redit in-service training cour | ses. (Text, Custom) | |
|------------------------------|--------------------------------|--|--|
| Baseline | Actual (Previous) | Actual (Current) | End Target |
| Not started | | Not started | 900 teachers, principals or inspectors certified. |
| 30-Dec-2016 | | 23-Mar-2017 | 31-Dec-2021 |
| | Baseline Not started | Baseline Actual (Previous) Not started | Not started Not started |

| ► IRI11. Number of schools that implement a course for at-risk sixth grade students. (Number, Custom) | | | | | |
|---|-------------|-------------------|------------------|-------------|--|
| | Baseline | Actual (Previous) | Actual (Current) | End Target | |
| Value | 0.00 | | 0.00 | 30.00 | |
| Date | 30-Dec-2016 | | 23-Mar-2017 | 31-Dec-2021 | |
| | | | | | |



| ► IRI12. Pilot experience linking FTS with secondary schools. (Text, Custom) | | | | | |
|--|-------------|-------------------|------------------|--------------------------------------|--|
| | Baseline | Actual (Previous) | Actual (Current) | End Target | |
| Value | Not started | | Not started | 10 FTS-EMB pairs fully aligned | |
| Date | 30-Dec-2016 | | 23-Mar-2017 | 31-Dec-2021 | |

| | Baseline | Actual (Previous) | Actual (Current) | End Target |
|-------|-------------|-------------------|------------------|--|
| Value | Not started | | Not started | Complete EWS is being implemented. |
| Date | 30-Dec-2016 | | 23-Mar-2017 | 31-Dec-2021 |

▶ IRI14. Number of census-based standardized student assessments carried out at the ECD or Primary levels. (Number, Custom)

| | Baseline | Actual (Previous) | Actual (Current) | End Target |
|-------|-------------|-------------------|------------------|-------------|
| Value | 0.00 | | 0.00 | 2.00 |
| Date | 30-Dec-2016 | | 23-Mar-2017 | 31-Dec-2021 |
| | | | | |

| ▶ IRI15. First grade repetition rate in quintile 1 and 2 FTS. (Percentage, Custom) | | | | | | | |
|--|-------------|-------------------|------------------|-------------|--|--|--|
| | Baseline | Actual (Previous) | Actual (Current) | End Target | | | |
| Value | 12.40 | | 12.40 | 10.00 | | | |
| Date | 31-Dec-2015 | | 23-Mar-2017 | 31-Dec-2021 | | | |
| | | | | | | | |



| Beneficiary Feedback. Share of FTS that use teacher or parent apps to carry out a beneficiary satisfaction survey. (Percentage, Custom) | | | | | | | |
|---|-------------|-------------------|------------------|-------------|--|--|--|
| | Baseline | Actual (Previous) | Actual (Current) | End Target | | | |
| Value | 0.00 | | 0.00 | 50.00 | | | |
| Date | 30-Dec-2016 | | 23-Mar-2017 | 31-Dec-2021 | | | |

Overall Comments

Data on Financial Performance

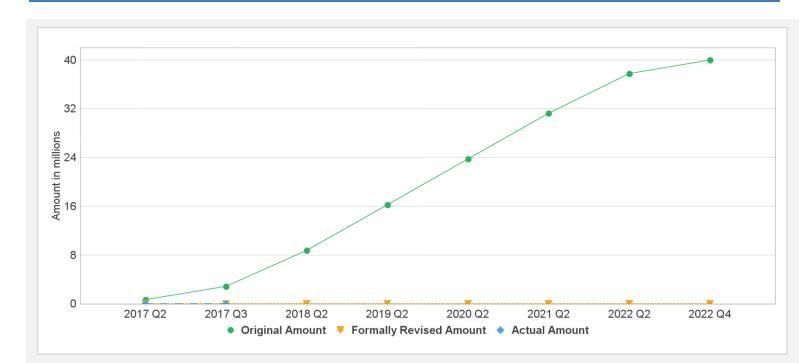
Disbursements (by loan)

| Project | Loan/Credit/TF | Status | Currency | Original | Revised | Cancelled | Disbursed | Undisbursed | Disbursed |
|---------|----------------|------------------|----------|----------|---------|-----------|-----------|-------------|-----------|
| P159771 | IBRD-86750 | Not Effective | USD | 40.00 | 40.00 | 0.00 | 0.00 | 40.00 | 0% |

Key Dates (by loan)

| Project | Loan/Credit/TF | Status | Approval Date | Signing Date | Effectiveness Date | Orig. Closing Date | Rev. Closing Date |
|---------|----------------|------------------|---------------|--------------|--------------------|--------------------|-------------------|
| P159771 | IBRD-86750 | Not Effective | 16-Dec-2016 | | | 31-May-2022 | 31-May-2022 |

Cumulative Disbursements



Restructuring History

There has been no restructuring to date.

Related Project(s)

There are no related projects.