

Report No: ISR10079

Implementation Status & Results Ghana

Ghana---Social Opportunities Project (P115247)

Operation Name: GhanaSocial Opp	Project Stage:	Implementation	Seq.No: 6	Status: ARCHIVED	Archive Date:	25-Jun-2013	
	Country: Ghana		Approval I	FY: 2010			
Product Line: IBRD/IDA	Region: AFRICA		Lending Ir	nstrument: Specifi	Investment Loan		
Implementing Agency(ies):							

Key Dates

Board Approval Date	20-May-2010	Original Closing Date 30-Jun-2016	Planned Mid Term Review Date 15-Jan-2014	Last Archived ISR Date 11-Dec-2012
Effectiveness Date	19-Oct-2010	Revised Closing Date 30-Jun-2016	Actual Mid Term Review Date	

Project Development Objectives

Project Development Objective (from Project Appraisal Document)

The objectives of the Project are to improve targeting in social protection spending, increase access to conditional cash transfers nationwide, increase access to employment and cash-earning opportunities for the rural poor during the agricultural off-season, and improve economic and social infrastructure in target districts.

Has the Project Development Objective been changed since Board Approval of the Project?

Component(s)

Component Name	Component Cost	
Component One: Rationalize National Social Protection Policy. (US\$2.5 million)	2.50	
Component Two: Labor Intensive Public Works (LIPW). (US\$56 million, including an IDA contribution of US\$56 million)	56.00	
Component Three: Livelihood Empowerment Against Poverty Program (LEAP).(US\$20 million)The main objective of this component is to sup	20.00	
Component Four: Capacity Building. (US\$4.1 million)	4.10	
Component Five: Project Management and Coordination.(US\$6.5 million)	6.50	

Overall Ratings

	Previous Rating	Current Rating
Progress towards achievement of PDO	Satisfactory	Satisfactory
Overall Implementation Progress (IP)	Satisfactory	Satisfactory
Overall Risk Rating		Moderate

Implementation Status Overview

Below is a summary of broad project achievements to date.

Public Disclosure Copy

The World Bank

Report No: ISR10079

-Component 1- Rationalize National Social Protection Policy. A contract was signed with ILO on September 14, 2012 and work commenced September 17, 2012. The ILO team engaged in data collection and analysis from on-going social projection programs and undertook three (3) stakeholder consultative workshops to gather stakeholder views. However, due to the absence of adequate data in some of the social protection programs, preparation of Draft the Status Quo Report on Social Protection in Ghana has been delayed. A nocost extension of completion date (from March to July 2013) has been granted in order to allow ILO complete the delivery of the required outputs.

-Component 2 - Labor Intensive Public Works (LIPW). The 2012/2013 annual work-plan was approved in the second quarter of 2012 and implementation is progressing well including capacity building efforts in 49 districts. As noted in the last ISR, agreements were reached to support climate change sub-projects which include higher labor content and generate high employment during the agriculture off season. As a result, the GSOP menu has shifted from supporting social infrastructure sub-projects and feeder roads given the low labor intensity and the need to avoid duplication of efforts with other Bank and donor projects. Implementation of sub-projects began in October 2011 comprising mainly 40 social infrastructure, most of which rolled over to 2012. A total of 429 sub-projects have been planned for implementation by the end of 2013 out of which 123 have been completed, 272 are on-going and 34 sub-projects are about to commence implementation. The completed sub-projects include 37 social infrastructure sub-projects, 27 feeder roads of length 166.5 km, 12 rehabilitated dams and dug outs and 47 climate change sub-projects. Some of the projects, particularly tree crop and woodlot establishment are multi-year by nature and are expected to generate employment during the dry seasons. These sub-projects are expected to yield 4,213,356 person-days of unskilled labor against a project target of 4,213,356 by June 2013. The projected unskilled labor earnings from this, is GHC25,280,138.61 representing 41% of total estimated cost of the sub-projects.

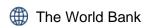
-Component 3 - Livelihood Empowerment Against Poverty Program. Currently a total of 71,456 households are benefiting from the program in 100 districts nation-wide. Efforts are underway to expand the delivery of the Livelihood Empowerment Against Poverty (LEAP) Program which is being scaled up to mitigate the impact the increased prices in basic commodities that could lead to an increase in number of poor households. The proposed goal is to reach a total of 300,000 beneficiaries by July 2014 coupled with an increase in deepening LEAP from 10 to 20 districts. To achieve this goal, the LEAP team in partnership with UNICEF, DfID and the World Bank are exploring appropriate interventions needed to support the scaling up of the LEAP systems in order to strengthen their operational structure and augment their financial needs.

-Component 4 - Capacity Building. Capacity Building activities were carried out to facilitate implementation of component two at the regional, district and community levels. Specifically 19 Field Supervisors were trained during the quarter bringing the totals of trained personnel under LIPW to date as follows; (i) 45 LIPW coaches from the Ghana Irrigation Development Authority and Department of Feeder Roads who are expected to assist in the design and supervision of LIPWs across the country; (ii) 89 Field Supervisors drawn mainly from the Works Department of the various District Assemblies, who will be responsible for the day-to-day supervision of on-going LIPW. (iii) A total of 243 Contractor Supervisors from 95 Firms, (iv) 44 persons, mostly staff of the Ministry of Food and Agriculture (MOFA) Unit of the various District Assemblies, have been given customized training to lead the process of delivering Climate Change mitigation related interv entions and (v) staff of the Project Coordinating Unit were trained on critical aspects of the LIPW delivery process such as effective LIPW designing to guarantee a high labour content, targeting, improving the payment system, data collection and management. The National Coordination office has also made available to District Assemblies, computers and motorbikes and, vehicles and computers to collaborating Institutions in response to their logistics requirement to enhance project implementation. Logistical support has also been extended to the Department of Social Welfare to enhance LEAP implementation. The national policy in support of LIPW with its accompanying Cabinet Memo has been submitted to Cabinet and is receiving attention. It is expected that this will be approved beforethe end of year.

-Component 5 - Project Management. Several national technical review meetings have been held since project inception to assess implementation performance and determine appropriate actions needed to enhance the achievement of expected project outcomes. The impact of LIPW public works is being evaluated through a quantitative IE, with a baseline and two follow-up surveys. In addition to measuring direct impacts on the income and welfare of the targeted poor, the IE will examine productive impacts of community assets created by public works. The IE is being conducted by ISSER Ghana, in consultation with the project office and with technical advice from World Bank. The baseline survey for the IE was conducted in 2012 and the results presented in a draft baseline report submitted for review by ISSER. Following consultations, it was agreed that ISSER will submit a final draft in June 2013 and a follow-up survey will be conducted in July-August 2013, nearly 12 months after the baseline survey (to avoid seasonality effects) and at the end of a 3-month period during which LIPW sub-projects will have been active in treatment areas.

Locations

Country	First Administrative Division	Location	Planned	Actual
Ghana	Not Entered	Republic of Ghana		



Chana	Hanny West Degion	Nadowli
Ghana	Upper West Region	
Ghana	Upper West Region	Sissala West
Ghana	Upper West Region	Wa East
Ghana	Upper West Region	Wa West
Ghana	Upper West Region	Sissala East
Ghana	Upper West Region	Jirapa Lambussie
Ghana	Upper East Region	Talensi-Nabdam
Ghana	Upper East Region	Garu-Tempane Garu-Tempane
Ghana	Upper East Region	Builsa
Ghana	Upper East Region	Bongo
Ghana	Northern Region	Nanumba South
Ghana	Northern Region	Nanumba North
Ghana	Northern Region	Sawla-Tuna-Kalba
Ghana	Upper East Region	Bawku West
Ghana	Northern Region	Bunkpurugu-Yunyoo
Ghana	Upper West Region	Lawra
Ghana	Northern Region	Karaga
Ghana	Northern Region	Gushiegu
Ghana	Northern Region	Bole
Ghana	Northern Region	Kpandai
Ghana	Northern Region	East Gonja
Ghana	Brong-Ahafo	Atebubu
Ghana	Volta Region	Nkwanta North
Ghana	Volta Region	Nkwanta South
Ghana	Brong-Ahafo	Pru

Country	First Administrative Division	Location	Planned	Actual
Ghana	Brong-Ahafo	Sene		
Ghana	Volta Region	Krachi East		
Ghana	Volta Region	Krachi West		
Ghana	Brong-Ahafo	Nkoranza North		
Ghana	Central Region	Assin South		
Ghana	Central Region	Twifo Hemang Lower Denkyira		
Ghana	Ashanti Region	Sekyere Afram Plains		
Ghana	Central Region	Upper Denkyira		
Ghana	Western Region	Ellembelle		
Ghana	Eastern Region	Dangme East		
Ghana	Eastern Region	Atiwa		
Ghana	Northern Region	Saboba		
Ghana	Northern Region	Chereponi		
Ghana	Upper West Region	Lambussie Karni		
Not Entered	Not Entered	Not Entered		

Results

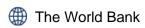
Project Development Objective Indicators							
Indicator Name	Core	Unit of Measure		Baseline	Current	End Target	
Beneficiaries of Safety Nets programs	X	Number	Value	14000.00	140047.00	200000.00	
(number)			Date	05-Mar-2010	11-Jun-2013		
			Comments				
Beneficiaries of Safety Nets programs - Other	X	Number	Value	0.00	0.00	0.00	
cash transfers programs (number)		Sub Type	Date		11-Jun-2013	30-Jun-2016	
		Breakdown	Comments	This indicator was introduced	This indicator needs to be re-		
				during project design, however, obtaining a baseline	visited during the MTR given		



and data for subsequent the difficulty in obtaining the periods has been difficult. necessary data. Beneficiaries of Safety Nets programs -Number Value 14000.00 71456.00 200000.00 X Conditional cash transfers (number) Sub Type Date 11-Jun-2013 30-Jun-2016 Breakdown Comments Figure reported above is lower than that reported in the previous ISR due to discrepancy in data provided at the field level. Beneficiaries of Safety Nets programs - Female Number Value 8000.00 87389.00 110000.00 (number) Sub Type Date 05-Mar-2010 30-Jun-2016 11-Jun-2013 Breakdown Comments Beneficiaries of Safety Nets programs - Cash-0.00 Number Value 38068.00 30000.00 for-work, food-for-work and public works 30-Jun-2016 Sub Type Date 05-Mar-2010 11-Jun-2013 (number) Breakdown Comments Direct project beneficiaries Number Value 0.00 140047.00 156800.00 X Date 20-May-2010 11-Jun-2013 30-Jun-2016 Comments Value 50.00 Female beneficiaries Percentage 62.40 25.00 X Sub Type Supplemental Direct project beneficiaries under cash transfer Number Value 0.00 71456.00 140000.00 component Sub Type Date 20-May-2010 11-Jun-2013 30-Jun-2016 Breakdown Comments Direct project beneficiaries under LIPW Value 0.00 Number 69591.00 16800.00 component Sub Type 20-May-2010 Date 11-Jun-2013 30-Jun-2016 Breakdown Comments Average earnings of unskilled workers in Number Value 0.00 119.61 150.00 LIPWs (cedi) Date 20-May-2010 11-Jun-2013 30-Jun-2016 Comments Person days of unskilled workers Value 0.00 Number 906837.00 1500000.00 Date 20-May-2010 11-Jun-2013 30-Jun-2016 Comments

Report No: ISR10079

LEAP and Ghana Health Insurance indigent		Percentage	Value	0.19	0.19	3.00
exemption expenditures in GoG's overall backage of pro-poor expenditures as defined			Date	20-May-2010	11-Jun-2013	30-Jun-2016
by MoFEP			Comments	LEAP only		LEAP+Ghana Health Insurance
Social protection spending allocated to		Percentage	Value	0.00	0.00	6.00
programs targeted to the poor			Date	20-May-2010	11-Jun-2013	30-Jun-2016
			Comments	This indicator was introduced during project design, however, obtaining a baseline and data for subsequent periods has been difficult.	This indicator may need to be revised during the MTR.	
Intermediate Results Indicators						
ndicator Name	Core	Unit of Measure		Baseline	Current	End Target
A policy and institutional framework favorable		Yes/No	Value	No	Yes	Yes
o scaling-up the project is in place			Date	20-May-2010	11-Jun-2013	30-Jun-2016
			Comments			
Project resources used in compliance with		Yes/No	Value	No	Yes	Yes
project objectives and procedures			Date	20-May-2010	11-Jun-2013	30-Jun-2016
			Comments			
Pilot formally evaluated against agreed upon		Yes/No	Value	No	Yes	Yes
ndicators (coverage and targeting performance) and lessons learned incorporated			Date	20-May-2010	11-Jun-2013	30-Jun-2016
nto rollout plan			Comments			
Targeting performance (share of beneficiaries		Percentage	Value	48.00	50.00	60.00
rom the poorest 20% of population)			Date	20-May-2010	11-Jun-2013	30-Jun-2016
			Comments	42-48% (2006)		>60%
Enrolled beneficiaries in the districts where		Number	Value	100.00	217.90	250.00
LEAP pilot will be intensified (% increase)			Date	20-May-2010	11-Jun-2013	30-Jun-2016
			Comments			
EAP administrative costs compared to total		Percentage	Value	30.00	8.12	20.00
costs			Date	20-May-2010	11-Jun-2013	30-Jun-2016
			Comments	2009		
Total worker earnings as share of LIPW cost		Percentage	Value	40.00	35.00	50.00



			Comments		Baseline data provided by the previous GSOP team was invalid due to absence of adequate information. Current figure provided by the new GSOP project team is based on research, consultations and in depth analysis.	
Maintenance program established for roads and dams		Number	Value	10.00	0.00	40.00
			Date	20-May-2010	11-Jun-2013	30-Jun-2016
			Comments			
Rehabilitated dams inspected annually by communities (under supervision of the district engineer) for dam safety concerns		Percentage	Value	50.00	0.00	90.00
			Date	20-May-2010	11-Jun-2013	30-Jun-2106
			Comments			
Roads rehabilitated, Rural	\times	Kilometers	Value	0.00	166.50	85.00
			Date	20-May-2010	11-Jun-2013	30-Jun-2016
			Comments			Targets are estimates and will be adjusted based on the final selection of sub-projects.
Updated and tested menu of LIPW with costs		Yes/No	Value	No	Yes	Yes
and labor contribution unit			Date	20-May-2010	11-Jun-2013	30-Jun-2016
			Comments			
Payments to workers under LIPW program		Percentage	Value	60.00	100.00	90.00
made within 20 days after the attendance at			Date	20-May-2010	11-Jun-2013	30-Jun-2016
work sites			Comments		11 days average after the end of a shift.	
Payments made to contractors after receipt of		Percentage	Value	50.00	100.00	90.00
performance security			Date	20-May-2010	11-Jun-2013	30-Jun-2016
			Comments		Only one contractor received a performance security Bank guarantee was given the advance payment.	
LEAP operational review completed and action		Yes/No	Value	No	Yes	Yes
plan prepared			Date	20-May-2010	11-Jun-2013	30-Jun-2016
			Comments			



Working group to set priorities for social Yes/No Value No Yes Yes protection indicators to be set under MoFEP 20-May-2010 Date 11-Jun-2013 30-Jun-2016 leadership Comments The work on rationalization of social safety nets is underway. This review also provides the platform for prioritizing social protection programs in Ghana. The indicators are yet to be developed and will be included in forthcoming review to be finalized by the ILO under Component 1.

Data on Financial Performance (as of 12-Jun-2013)

IDA-47350

Effective

XDR

Financial Agreement(s) Key Dates											
Project	Ln/Cr/Tf	Status	Approval Date		Signing Date		iveness Date	Original Closing Date		Revised Closing Date	
P115247	IDA-47350	Effective	20-May-2010		08-Sep-2010		ct-2010	30-Jun-2016		30-Jun-2016	
Disbursements (in Millions)											
Project	Ln/Cr/Tf	Status	Currency	Original	Revised	Ca	ncelled	Disbursed	Undisbur	sed	% Disbursed

58.40

58.40

0.00

30.98

27.42

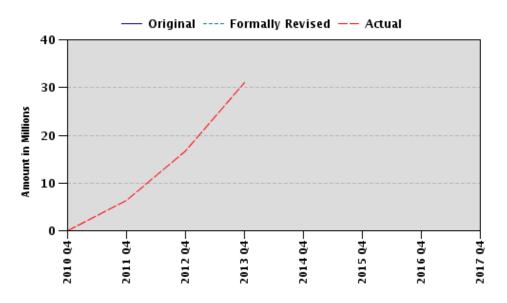
53.00

Disbursement Graph

P115247

Report No: ISR10079





Key Decisions Regarding Implementation

The implementation status and results report can be disclosed.

Restructuring History

There has been no restructuring to date.

Related Projects

There are no related projects.