Labor Intensive Public Works Project (P122594)

Labor Intensive Public Works Project (P122594)

MIDDLE EAST AND NORTH AFRICA | Yemen, Republic of | Social, Urban, Rural and Resilience Global Practice Global Practice | IBRD/IDA | Specific Investment Loan | FY 2012 | Seq No: 10 | ARCHIVED on 21-Nov-2016 | ISR25886 |

Implementing Agencies: Republic of Yemen

The World Bank

Key Dates

Key Project Dates

Bank Approval Date:01-May-2012 Planned Mid Term Review Date:11-Jun-2014 Original Closing Date:30-Jun-2016

Effectiveness Date:22-Jun-2012 Actual Mid-Term Review Date:09-Jun-2014 Revised Closing Date:30-Sep-2017

Project Development Objectives

Project Development Objective (from Project Appraisal Document) The proposed Project's development objectives are to assist the Recipient to: (i) provide needed infrastructure to improve access to basic public services; and (ii) create short term employment.

Has the Project Development Objective been changed since Board Approval of the Project Objective? No

Components

Name

Public Disclosure Authorized

Part A: Community Infrastructure

This component will also finance the new activities for enhanced gender inclusion and the citizen e ngagement grievance redress mechanism.:(Cost \$106.60 M)

Part B: Technical Assistance

It will also fund the operational capacity building support to select local governments, incl. study vi sits, workshops, and training, and studies on citizen engagement.:(Cost \$6.72 M)

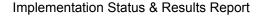
Part C: Project Management

It will also fund a technical audit, and a study on the future role of the PWP .: (Cost \$4.68 M)

Overall Ratings

| Name | Previous Rating | Current Rating |
|--------------------------------------|-----------------------------------------------|---------------------------|
| Progress towards achievement of PDO | Moderately Unsatisfactory | Moderately Unsatisfactory |
| Overall Implementation Progress (IP) | Moderately Unsatisfactory | Moderately Unsatisfactory |
| Overall Risk Rating | High | High |





Implementation Status and Key Decisions

This ISR is a desk review ISR, given the continued IDA disbursement suspension.

Given the current political/ security situation in Yemen, and the continued Bank disbursement suspension, the Bank still cannot adequately supervise the project. Hence, the ratings for the project are temporarily set at Moderately Unsatisfactory, which is not a reflection of client performance but reflective of the current force majeure context that is beyond the powers of the client. Despite the suspension, PWP remains fully operational through its HQ and nine regional offices. Judging from the client's continuously satisfactory performance in the past, and the project's resilience in a FCV context, PWP's performance is considered satisfactory.

The LIPWP parent project has closed on June 30, 2016 with a disbursement rate of 99.15%. The LIPWP AF is planned to be canceled, as part of a Bank portfolio-wide cancelation of Yemen operations, and will free up the undisbursed USD 47.5 million for the planned additional financing of the Emergency Crisis Response Project (ECRP).

The vital role of the project and of PWP's capacities for the Bank's current and future work in Yemen is reflected in the fact that the PMU was chosen as one of two local implementing agency of the ECRP, where the PDO is "to provide short-term employment and access to selected basic services to the most vulnerable; and preserve implementation capacity of two service delivery programs". The ECRP was approved on July 19, 2016, became effective on August 2, 2016, and had a disbursement rate of 47% at the end of September -2 months after effectiveness - to which the PWP substantially contributed. The planned ECRP AF will enable the UNDP (as the implementing entity, plus PWP and SFD as local implementing partners) to scale up the impact of the parent project by (i) expanding geographical coverage, and (ii) prioritizing livelihood-related interventions, including much-needed nutrition-sensitive interventions.

All LIPWP subproject contracts have been terminated shortly after the suspension was issued. All actions that could be completed during the suspension have been completed; actions, where progress is not possible during the suspension, remain on hold. There are no IFR or audit reports overdue as of today. As PWP operates with only 30% of capacity under the ERCP and the planned ECRP AF, PWP could absorb additional resources to support the many needs in Yemen.Given the full disbursement and fully satisfactory rating of the parent project before the suspension, and the planned cancellation of the AF (undisbursed due to the suspension), the overall project outcome could be considered with an MS rating in the ICR.

Risks

Systematic Operations Risk-rating Tool

| Risk Category | Rating at Approval | Previous Rating | Current Rating |
|-----------------------------------------------------------------|--------------------|------------------------------|--------------------------|
| Political and Governance | | • High | High |
| Macroeconomic | | High | High |
| Sector Strategies and Policies | | Low | Low |
| Technical Design of Project or Program | | Low | Low |
| Institutional Capacity for Implementation and Sustainability | | Moderate | Moderate |
| Fiduciary | | Substantial | Substantial |
| Environment and Social | | Low | Low |
| Stakeholders | | Moderate | Moderate |
| Other | | | |
| Overall | | • High | High |

Results

Project Development Objective Indicators



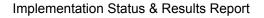
| Number of people with improved access to primary health care services (Number, Custom) | | | | | | |
|----------------------------------------------------------------------------------------|-------------|-------------------|------------------|-------------|--|--|
| | Baseline | Actual (Previous) | Actual (Current) | End Target | | |
| Value | 0.00 | 101042.00 | 101042.00 | 485178.00 | | |
| Date | 30-Jun-2012 | 24-May-2016 | 24-May-2016 | 30-Sep-2017 | | |
| | | | | | | |

| Actual (Previous) | Actual (Current) | End Target |
|-------------------|------------------|------------|
| 50.00 | 50.00 | 50.00 |
| | | |

| Number of students with improved access to school enrollment (Number, Custom) | | | | | | |
|-------------------------------------------------------------------------------|-------------|-------------------|------------------|-------------|--|--|
| | Baseline | Actual (Previous) | Actual (Current) | End Target | | |
| Value | 0.00 | 94207.00 | 94207.00 | 230010.00 | | |
| Date | 30-Jun-2012 | 24-May-2016 | 24-May-2016 | 30-Sep-2017 | | |
| | | | | | | |

| | Baseline | Actual (Previous) | Actual (Current) | End Target |
|-------|----------|-------------------|------------------|------------|
| /alue | 0.00 | 51.00 | 51.00 | 50.00 |

| OLD Version of Indicator: People in project areas with access to Improved Water Sources (Number, Core) | | | | | | |
|----------------------------------------------------------------------------------------------------------------------------|----------|-------------------|------------------|------------|--|--|
| | Baseline | Actual (Previous) | Actual (Current) | End Target | | |
| Value | 0.00 | 12193.00 | 12193.00 | 213180.00 | | |



30-Sep-2017



Date

The World Bank

Labor Intensive Public Works Project (P122594)

| -Sep-2017 |
|-----------|
| |
| |
| |
| |

| Value | 0.00 | 41039.00 | 41039.00 | 483000.00 |
|---------------------------------|----------|-------------------|------------------|------------|
| | Baseline | Actual (Previous) | Actual (Current) | End Target |
| r eople provided with access to | | | | |

▲ Share of female beneficiaries with improved access to improved sanitation (Percentage, Custom Supplement)

| | Baseline | Actual (Previous) | Actual (Current) | End Target |
|-------|----------|-------------------|------------------|------------|
| Value | 0.00 | 52.00 | 52.00 | 50.00 |

24-May-2016

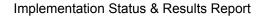
24-May-2016

► Number of people with improved access to water reclamation schemes (Number, Custom)

30-Jun-2012

| | Baseline | Actual (Previous) | Actual (Current) | End Target |
|-------|-------------|-------------------|------------------|-------------|
| Value | 0.00 | 136430.00 | 136430.00 | 257456.00 |
| Date | 30-Jun-2012 | 24-May-2016 | 24-May-2016 | 30-Sep-2017 |
| | | | | |

▲ Share of female beneficiaries with improved access to water reclamation schemes (Percentage, Custom Supplement)





| | Baseline | Actual (Previous) | Actual (Current) | End Target |
|-------|----------|-------------------|------------------|------------|
| Value | 0.00 | 47.00 | 47.00 | 50.00 |
| | | | | |

► Number of beneficiaries with access to improved streets and access to roads to villages/towns/informal settlements (Number, Custom)

| | Baseline | Actual (Previous) | Actual (Current) | End Target |
|-------|-------------|-------------------|------------------|-------------|
| Value | 0.00 | 186238.00 | 186238.00 | 253320.00 |
| Date | 30-Jun-2012 | 24-May-2016 | 24-May-2016 | 30-Sep-2017 |
| | | | | |

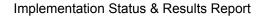
▲ Share of female beneficiaries with access to improved streets and access to roads to villages/towns/informal settlements (Percentage, Custom Supplement)

| Value 0.00 | 47.00 | 47.00 | 50.00 |
|------------|-------|-------|-------|

► Number of annually enrolled students benefiting from improved access to vocational training (Number, Custom)

| | Baseline | Actual (Previous) | Actual (Current) | End Target |
|-------|-------------|-------------------|------------------|-------------|
| Value | 0.00 | 920.00 | 920.00 | 5984.00 |
| Date | 30-Jun-2012 | 24-May-2016 | 24-May-2016 | 30-Sep-2017 |
| | | | | |

▲ Share of annually enrolled female students benefiting from improved access to vocational training (Percentage, Custom Supplement)





| | Baseline | Actual (Previous) | Actual (Current) | End Target |
|-------|----------|-------------------|------------------|------------|
| Value | 0.00 | 50.00 | 50.00 | 80.00 |
| | | | | |

► Number of person-months of generated short-term employment (Number, Custom)

| | Baseline | Actual (Previous) | Actual (Current) | End Target |
|-------|-------------|-------------------|------------------|-------------|
| Value | 0.00 | 112712.00 | 112712.00 | 240000.00 |
| Date | 30-Jun-2012 | 24-May-2016 | 24-May-2016 | 30-Sep-2017 |
| | | | | |

Overall Comments

Due to the ongoing suspension, the project is on hold, hence no change between previous and actual results. The data is based on PMU information.

Intermediate Results Indicators

| Health facilities constructed, respectively. | enovated, and/or equipped | d (number) (Number, Core |) | |
|------------------------------------------------------------------|---------------------------|--------------------------|------------------|-------------|
| | Baseline | Actual (Previous) | Actual (Current) | End Target |
| Value | 0.00 | 15.00 | 15.00 | 38.00 |
| Date | 30-Jun-2012 | 24-May-2016 | 24-May-2016 | 30-Sep-2017 |
| | | | | |

| | Baseline | Actual (Previous) | Actual (Current) | |
|-------|-------------|-------------------|------------------|-------------|
| | | (| | End Target |
| Value | 0.00 | 1104.00 | 1104.00 | 2130.00 |
| Date | 30-Jun-2012 | 24-May-2016 | 24-May-2016 | 30-Sep-2017 |



| Water Supply - Number of new schemes built (Number, Custom) | | | | | |
|-------------------------------------------------------------|-------------|-------------------|------------------|-------------|--|
| | Baseline | Actual (Previous) | Actual (Current) | End Target | |
| Value | 0.00 | 5.00 | 5.00 | 55.00 | |
| Date | 30-Jun-2012 | 24-May-2016 | 24-May-2016 | 30-Sep-2017 | |
| | | | | | |

| Number of households preserved and the second se | rovided with access to improv | ved water sources under the | project (Number, Custo | om) |
|-----------------------------------------------------------------------------------------------------------------------------------------------------------------------------------------------------------------------------------------------------------------------------------------------------------------------------------------------------------------------------------------------------------------------------------------------------------------------------------------------------------------------------------------------------------------------------------------------------------------------------------------------------------------------------------------------------------------------------------------------------------------------------------------------------------------------------------------------------------------------------------------------------------------------------------------------------------------------------------------------------------------------------------------------------------------------------------------------------------------------------------------------------------------------------------------------------------------------------------------------------------------------------------------------------------------------------------------------------------------------------------------------------------------------------------------------------------------------------------------------------------------------------------------------------------------------------------------------------------------------------------------------------------------------------------------------------------------------------------------------------------------------------------------------------------------------------------------------------------------------------------------------------------------------------------------------------------------------------------------------------------------------------------------------------------------------------------------------------------------------------|-------------------------------|-----------------------------|------------------------|-------------|
| | Baseline | Actual (Previous) | Actual (Current) | End Target |
| Value | 0.00 | 1000.00 | 1000.00 | 77000.00 |
| Date | 30-Jun-2012 | 24-May-2016 | 24-May-2016 | 30-Sep-2017 |
| | | | | |

| Households with access to improved sanitation facilities (Number, Custom) | | | | |
|---------------------------------------------------------------------------|-------------|-------------------|------------------|-------------|
| | Baseline | Actual (Previous) | Actual (Current) | End Target |
| Value | 0.00 | 900.00 | 900.00 | 39200.00 |
| Date | 30-Jun-2012 | 24-May-2016 | 24-May-2016 | 30-Sep-2016 |
| | | | | |

| Sanitation - Number of new schemes built (Number, Custom) | | | | | |
|-------------------------------------------------------------------------------|-------------|-------------------|------------------|-------------|--|
| | Baseline | Actual (Previous) | Actual (Current) | End Target | |
| Value | 0.00 | 3.00 | 3.00 | 28.00 | |
| Date | 30-Jun-2012 | 24-May-2016 | 24-May-2016 | 30-Sep-2017 | |
| | | | | | |



| Water harvesting - Number of new water harvesting schemes (structures) built (Number, Custom) | | | | | |
|-----------------------------------------------------------------------------------------------|-------------|-------------------|------------------|-------------|--|
| | Baseline | Actual (Previous) | Actual (Current) | End Target | |
| Value | 0.00 | 76.00 | 76.00 | 185.00 | |
| Date | 30-Jun-2012 | 24-May-2016 | 24-May-2016 | 30-Sep-2017 | |
| | | | | | |

| Stone Paving – New roads and streets constructed (Kilometers, Custom) | | | | | |
|-----------------------------------------------------------------------|-------------|-------------------|------------------|-------------|--|
| | Baseline | Actual (Previous) | Actual (Current) | End Target | |
| Value | 0.00 | 54.00 | 54.00 | 186.00 | |
| Date | 30-Jun-2012 | 24-May-2016 | 24-May-2016 | 30-Sep-2017 | |
| | | | | | |

| Training Centers - Number of new facilities built or rehabilitated (Number, Custom) | | | | | |
|-------------------------------------------------------------------------------------|-------------|-------------------|------------------|-------------|--|
| | Baseline | Actual (Previous) | Actual (Current) | End Target | |
| Value | 0.00 | 5.00 | 5.00 | 21.00 | |
| Date | 30-Jun-2012 | 24-May-2016 | 24-May-2016 | 30-Sep-2017 | |
| | | | | | |

| ► Community contribution in the total project costs (percentage) (Percentage, Core) | | | | | |
|-------------------------------------------------------------------------------------|-------------|-------------------|------------------|-------------|--|
| | Baseline | Actual (Previous) | Actual (Current) | End Target | |
| Value | 0.00 | 7.00 | 7.00 | 9.00 | |
| Date | 30-Jun-2012 | 24-May-2016 | 24-May-2016 | 30-Sep-2017 | |
| | | | | | |



| | ▲ Total community contribution (US\$) (Amount(USD), Core Supplement) | | | | | |
|-----------------------------------------|----------------------------------------------------------------------|----------|-------------------|------------------|------------|--|
| Value 0.00 260000.00 260000.00 11700.00 | | Baseline | Actual (Previous) | Actual (Current) | End Target | |
| | Value | 0.00 | 2600000.00 | 2600000.00 | 11700.00 | |

| ► Grievances registered related to delivery of project benefits addressed (%) (Percentage, Core) | | | | | |
|--------------------------------------------------------------------------------------------------|-------------|-------------------|------------------|-------------|--|
| | Baseline | Actual (Previous) | Actual (Current) | End Target | |
| Value | 0.00 | 80.00 | 80.00 | 80.00 | |
| Date | 30-Jun-2012 | 24-May-2016 | 24-May-2016 | 30-Sep-2017 | |
| | | | | | |

| Baseline | Actual (Previous) | Actual (Current) | End Target |
|-------------|-------------------|------------------|-------------|
| | | · · · · · · | End raiget |
| 0.00 | 299.00 | 299.00 | 400.00 |
| 30-Jun-2012 | 24-May-2016 | 24-May-2016 | 30-Sep-2017 |
| | | | |

| ▲ Of which female (Percentage, Custom Supplement) | | | | | |
|---------------------------------------------------|----------|-------------------|------------------|------------|--|
| | Baseline | Actual (Previous) | Actual (Current) | End Target | |
| Value | 0.00 | 10.00 | 10.00 | 20.00 | |

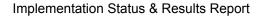


| Percentage of sub-project construction sites supervised by female engineers (Percentage, Custom) | | | | | |
|--------------------------------------------------------------------------------------------------|-------------|-------------------|------------------|-------------|--|
| | Baseline | Actual (Previous) | Actual (Current) | End Target | |
| Value | 0.00 | 2.00 | 2.00 | 12.00 | |
| Date | 30-Jun-2012 | 24-May-2016 | 24-May-2016 | 30-Sep-2017 | |
| | | | | | |

| Number of sub-projects i | implemented (Number, Custor | m) | | |
|----------------------------------------------|-----------------------------|-------------------|------------------|-------------|
| | Baseline | Actual (Previous) | Actual (Current) | End Target |
| Value | 0.00 | 315.00 | 315.00 | 683.00 |
| Date | 30-Jun-2012 | 24-May-2016 | 24-May-2016 | 30-Sep-2017 |
| | | | | |

| Sustainability: Number of water supply schemes with sufficient O&M capacity (Number, Custom Supplement) | | | | | |
|---------------------------------------------------------------------------------------------------------|----------|-------------------|------------------|------------|--|
| | Baseline | Actual (Previous) | Actual (Current) | End Target | |
| Value | 0.00 | 4.00 | 4.00 | 30.00 | |
| | | | | | |

| ▲ Sustainability: Number of rain water harvesting schemes with sufficient O&M capacity (Number, Custom Supplement) | | | | | |
|--------------------------------------------------------------------------------------------------------------------|----------|-------------------|------------------|------------|--|
| | Baseline | Actual (Previous) | Actual (Current) | End Target | |
| Value | 0.00 | 41.00 | 41.00 | 170.00 | |
| | | | | | |





| ► Share of Sub-projects for which short-term employment opportunities for women have been found (Percentage, Custom) | | | | | |
|----------------------------------------------------------------------------------------------------------------------|-------------|-------------------|------------------|-------------|--|
| | Baseline | Actual (Previous) | Actual (Current) | End Target | |
| Value | 0.00 | 2.00 | 2.00 | 12.00 | |
| Date | 30-Jun-2012 | 24-May-2016 | 24-May-2016 | 30-Sep-2017 | |
| | | | | | |

Sustainability: Number of Sub-projects which received 2 follow-up visits to ensure Operation & Maintenance capacity within community (Number, Custom)

| | Baseline | Actual (Previous) | Actual (Current) | End Target |
|-------|-------------|-------------------|------------------|-------------|
| Value | 0.00 | 315.00 | 315.00 | 683.00 |
| Date | 30-Jun-2012 | 24-May-2016 | 24-May-2016 | 30-Sep-2017 |

| Sustainability: Number of Sub-projects which are fully functional 1 yr of completion and handover (Number, Custom) | | | | | | |
|--------------------------------------------------------------------------------------------------------------------|------------|-------------------|------------------|-------------|--|--|
| Ва | aseline | Actual (Previous) | Actual (Current) | End Target | | |
| Value 0. | .00 | 192.00 | 192.00 | 683.00 | | |
| Date 30 | 0-Jun-2012 | 24-May-2016 | 24-May-2016 | 30-Sep-2017 | | |

Overall Comments

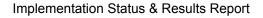
Due to the ongoing suspension, the project is on hold, hence no change between previous and actual results. The data is based on PMU information.

Data on Financial Performance

Disbursements (by loan)

| Project | Loan/Credit/TF | Status | Currency | Original | Revised | Cancelled | Disbursed | Undisbursed | Disbursed |
|---------|----------------|-----------|----------|----------|---------|-----------|-----------|-------------|-----------|
| P122594 | IDA-H6630 | Closed | XDR | 39.30 | 39.30 | 0.00 | 38.97 | 0.33 | 99% |
| P122594 | IDA-H9700 | Effective | XDR | 32.40 | 32.40 | 0.00 | 0.00 | 32.40 | 0% |

Key Dates (by loan)

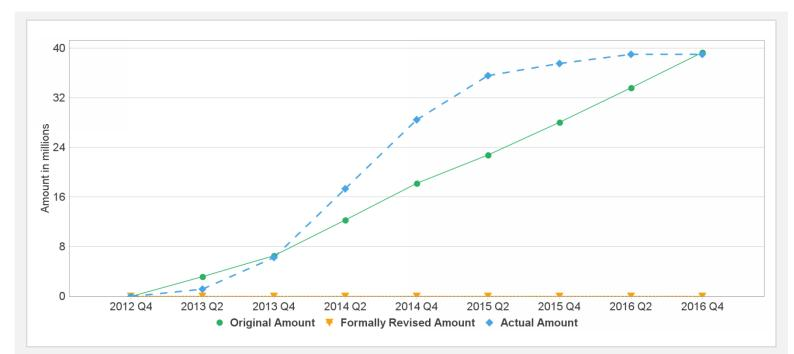




The World Bank Labor Intensive Public Works Project (P122594)

| Project | Loan/Credit/TF | Status | Approval Date | Signing Date | Effectiveness Date | Orig. Closing Date | Rev. Closing Date |
|---------|----------------|-----------|---------------|--------------|--------------------|--------------------|-------------------|
| P122594 | IDA-H6630 | Closed | 01-May-2012 | 23-May-2012 | 22-Jun-2012 | 30-Jun-2016 | 30-Jun-2016 |
| P122594 | IDA-H9700 | Effective | 03-Jul-2014 | 31-Aug-2014 | 05-Nov-2014 | 30-Sep-2017 | 30-Sep-2017 |

Cumulative Disbursements



Restructuring History

There has been no restructuring to date.

Related Project(s)

P148366-RY: AF-Labor Intensive Public Works